

Brighton Locket

Project N685

Designer: Julie Bean

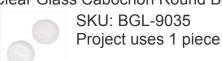
Such a pretty accessory, this locket can hold a photo of your loved one, a pressed flower, or another small memento. The outside of the locket has been decorated with collage art, Crystal Clay, and beautiful SWAROVSKI ELEMENTS crystal chatons. This would make a lovely gift.

Please note, the clasp originally used in this project (and pictured) is no longer available. Another clasp has been chosen by our designers and substituted in the supplies list.

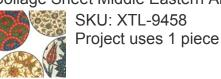


What You'll Need

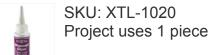
Clear Glass Cabochon Round Bead Crystal Magnify 1 Inch (2)



Collage Sheet Middle Eastern Art 35mm Circles (1 Sheet)



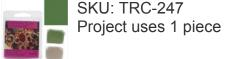
JudiKins Diamond Glaze Water Based Adhesive (2 Fl. Oz.)



Crafter's Pick The Ultimate Permanent Glue Cement Adhesive 4 OZ



Crystal Clay 2-Part Epoxy Clay Kit 'Sage' 25 Grams



SWAROVSKI ELEMENTS 1028 Xilion Round Stone Crystal Chatons pp10/1.7mm Aqua 50 SKU: SWCH-11022



SKU: SWCH-52422

SWAROVSKI ELEMENTS Crystal 1088 Xirius Round Stone Chatons pp24/3.1mm Aqua (36)



SKU: CHA-9807 Project uses 2 feet

Antiqued Copper Plated Pewter Beaded Toggle Clasp Set 16.5mm (1) SKU: FCL-7109 Project uses 1 piece

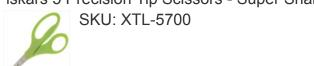
Antiqued Copper Color Large Engraved Victorian Locket Pendant 57mm (1)

SKU: PND-5668 Project uses 1 piece



Specialized Tools

Fiskars 5 Precision Tip Scissors - Super Sharp



Beadsmith Jeweller's Micro Pliers Chain Nose Flat Nose SKU: XTL-5511



Instructions:

- 1. The making of this locket is shown from start to finish in the video: How to Make a Mixed Media Collage Art Locket
- 2. Please watch the video and make the locket as shown.
- 3. Thread one end of your chain through the locket's bail.
- 4. The chain itself consists of numerous open link that can be used just like jump rings. Open the end link and connect it to the loop on your toggle bar. Close the link back up. Go to the other side of your chain and repeat this step with the other half of your clasp.
- 5. All done!

Variations

Try making this locket with different collage images and matching chatons

When substituting in items, pay attention to sizes and styles to make sure all your pieces will fit together.







Keywords: locket, mixed media, photograph, collage art